





State Agency on Energy Efficiency and Energy Saving of Ukraine

20540605: Adobe Stock/Onidii





Do you want to save on utilities? Are you wondering how and what to use to heat your house? Do you want to become more energy independent?

An interesting solution may be to install a heat pump.

Benefits for using heat pumps for the family and community:

- covers all own needs in heating, cooling and hot water
- works during cold seasons;
- Allows to be autonomous and independent from the gas supplier and change in tariffs;
- provides high level of automation and comfort as well as modern design;
- saves money on utility bills;



This brochure was produced with the financial support of the European Union. Its contents are the sole responsibility of the State Agency on Energy Efficiency and Energy Savings of Ukraine, EURAC research and the Environment Agency Austria and do not necessarily reflect the views of the European Union.

← WHAT IS A HEAT PUMP AND HOW DOES IT WORK?

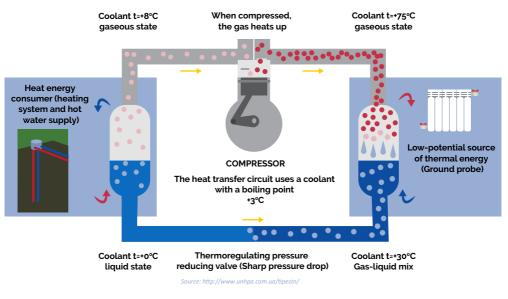
A heat pump is a device that is used for heating and cooling of premises as well as for hot water supply. The principle of operation of the device is similar to the operation of an air conditioner or refrigerator: any household refrigerator is a heat pump, because it takes heat from inside the chamber and dissipates it outside. In turn, the heat pump converts the energy of a low-temperature environment into heat and transfers it to a higher-temperature object or environment.

In the cold season, the heat pump transfers thermal energy to the premises and water heating system, taking it from the environment and concentrating. In spring and summer, heat from the premises of the house is accumulated and transferred by heat pumps to the outside, cooling the air in the house. Commercial heat pumps can operate at outdoor air temperatures down to -20°C and provide warm water in a range between 35°C and 65°C, depending on the system design and the heat source temperature.

Heat pumps use mostly renewable sources to heat premises and water, as they draw thermal energy from air, water or ground, which in turn are warmed up by the sun throughout the day or year. At their best, they can use as much as 80% of renewable energy, while the remaining 20% of premises heating and hot water supply are provided by the electricity feeding the heat pump. In this case, the Coefficient of Performance of the heat pump - the ratio between the total thermal energy generated by the heat pump and electricity consumed by the heat pump - equals 5.

+ Heat pump's operation chart

The operation of heat pumps is based on the process of heat release from the environment, for example from the soil (which has a temperature of about 8° C), through heat exchange between three contours:



A general scheme of operation of a heat pump is presented in the figure:

1. earth contour; 2. heat pump contour;

heating contour.

A heat pump is a device inside of which the temperature is converted from $+8^{\circ}$ C to $+75^{\circ}$ C.

Depending on a heat source, there are several types of heat pumps:

Air-source heat pumps

Use cold air as a source of heat. Such heat pumps usually have an external unit, that captures heat from the air. In addition to this, an internal unit that contains main hydraulic components (a hot water storage tank and electronics needed to manage the system) is normally installed in a technical room.

Disadvantage of the air-source heat pump:

In the coldest days, when outdoor temperatures drop below -10°C, the heat pump cannot supply the heating system with water warmer than 50-55°C: during the coldest days of the year, this could be insufficient in poorly insulated houses which use old radiators.

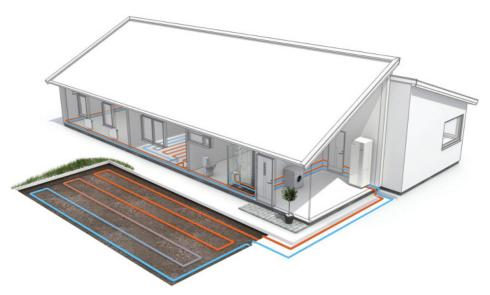
This is the reason why air-source heat pump systems are best adapted to houses with good insulation and low-temperature under-floor heatin

Ground-to-water heat pumps

▲

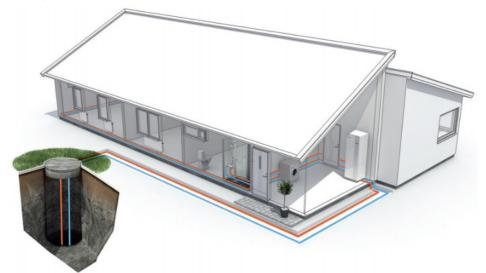
They are very similar to the previous ones with respect to their indoor components. The external unit, however, is replaced by a pipe embedded under a layer of soil, in which water circulates, that is kept warm by heat from the soil.

When the pipe is located horizontally, usually 2 to 5 meters deep under ground, it is called a "horizontal geothermal field" (requires a large area for the soil collector).



Most ground-to-water heat pumps use vertical pipes to generate energy from the ground. "Vertical geothermal fields" consist of long pipes installed in wells, which usually reach a depth of 100-150 m (in some cases up to 200 m deep). Depending on characteristics of soil, a family house may require from 1 to 3 wells and the same number of pipes at a distance of about 10 m between them. In this case, the ground area is much smaller than in the previous one, but the drilling process is longer and more expensive.

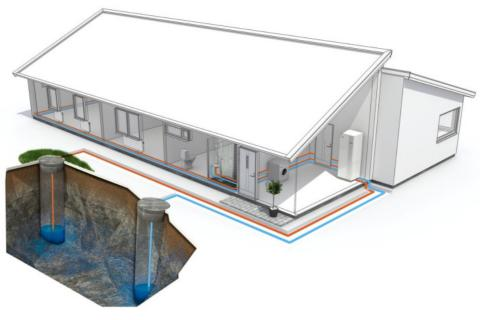
The main advantage is that the soil temperature is relatively independent of the temperature fluctuations of the outside air, therefore, it remains quite stable throughout the day and year, which allows to achieve high efficiency (about 3) even in the worst weather conditions.



Heat pump systems can also use water from wells. In this case it is sufficient to drill a well close to the building. This is a far cheaper solution compared to ground source heat pump systems, since drilling costs are much lower.

Furthermore, in this case, the heat source temperature is quite stable over the year (around 5 to 15°C) and does not depend on weather conditions.

Ground waters, however, are not always available and special permits might be required in order to be able to use this source.

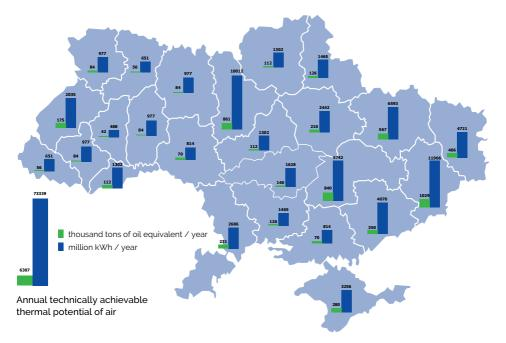


+ Energy potential of the upper layer of soil in Ukraine



<u>+</u>

Energy potential of air in Ukraine



How much can I save thanks to a heat pump?

ᆇ

Let's take a look at investment costs and savings on heating when using a heat pump (air or ground (geothermal) one).

In the first example, a heat pump is installed in a 150 m² house in Kyiv where only one family lives. The heating demand is 100 kWh/m², while the hot water demand of the house is 25 kWh/m², which corresponds to a total heating demand of approximately 16 Gcal (18,500 MWh) per year. Radiators are used for heating of premises.

A 15-kW heat pump is equipped with a 5-kW electric device (additional heater) to cover peak loads. To meet this need in the traditional way, one would need a 25-kW gas boiler.

Indicators	Gas boiler	Heat pump Air-source	Heat pump Ground-source	
Technical parameters:				
Installed capacity, kW	25	15 (+ 5 запасу)	15 (+ 5 запасу)	
Boiler conversion efficiency, %	92	—	—	
 Heat pump CoP (including HP efficiency and backup electric device) 	_	2,3	2,5	
 Calorific value of natural gas - MWh/thou m³ 	9,3	—	—	
 Natural gas consumption – m³/y MWh/y 	2000	—	—	
 Electricity consumption – thousand kWh/y 	-	8,4	8,0	
Economic parameters:				
 Residential price (tariff) for fuel (electricity) natural gas - UAH/thou m³ electricity (up to 3 MWh per month) - UAH/kWh 	7 274	-	-	
– day tariff (100%)	—	0,90	0,90	
– night tariff (50%)		0,45	0,45	
 Seasonal heating expenditures, including 				
 Natural gas, UAH/y 	14 500	—	—	
 Electricity, UAH/y 	—	7 560	7 200	
 Electricity including benefits, UAH/y 	-	5 670	5 400	
 Savings from the use of a heat pump, UAH/y 	_	8 880	9 150	
 Cost of equipment, UAH, including 	60 000	180 000	450 000	
 Cost of a heat pump, UAH 	52 200	155 000	370 000	
 delivery and installation costs, UAH 	7 800	25 000	80 000	

In the first example, a heat pump is installed in a 150 m² **newly built insulated house** in Kyiv where only one family lives. The heating demand is 50 kWh/m², while the hot water demand of the house is 25 kWh/m², which corresponds to a total heating demand of approximately 9.7 Gcal (18,500 MWh) per year. Low-temperature underfloor heating system is used for heating of premises.

A 15-kW heat pump is equipped with a 5-kW electric device (additional heater) to cover peak loads. To meet this need in the traditional way, one would need a 25-kW gas boiler.

Indicators	Gas boiler	Heat pump Air-source	Heat pump Ground-source	
Technical parameters:				
Installed capacity, kW	25	15 (+ 5 запасу)	10 (+ 5 запасу)	
Boiler conversion efficiency, %	92	—	—	
 Heat pump CoP (including HP efficiency and backup electric device) 	_	2,8	3,2	
 Calorific value of natural gas - MWh/thou m³ 	9,3	—	—	
 Natural gas consumption – m³/y MWh/y 	1300	—	_	
 Electricity consumption – thousand kWh/y 	12,2	4,0	3,5	
Economic parameters:				
 Residential price (tariff) for fuel (electricity) natural gas - UAH/thou m³ electricity (up to 3 MWh per month) - UAH/kWh day tariff (100%) 	7 274			
 night tariff (50%) 	—	0,45	0,45	
 Seasonal heating expenditures, including 				
 Natural gas, UAH/y 	9 500	—	—	
 Electricity, UAH/y 	—	3600	3100	
 Electricity including benefits, UAH/y 	_	2700	2325	
 Savings from the use of a heat pump, UAH/y 	_	6 800	7 175	
 Cost of equipment, UAH, including 	60 000	120 000	300 000	
 Cost of a heat pump, UAH 	52 200	104 000	260 000	
 delivery and installation costs, UAH 	7 800	16 000	40 000	

WHAT SHOULD I DO TO INSTALL A HEAT PUMP? 10 SOUND RECOMMENDATIONS

Note! For private households, heat pump installation works are not regulated and do not require certification or any other additional permits.



Before installing a heat pump, it is worth conducting an energy audit and raising the level of energy efficiency of the house (installation of meters, insulation, etc.).



Give preference to the underfloor heating systems, also for walls and ceilings



Make sure that the temperature of supply of heat into the heating system in the rooms has been reduced as much as possible by means of a suitable monitoring and control system



Pick a service company or a specialist with experience in designing heat pump systems

05 —

Make sure that the service company designs and places the heat pump system, taking into account the daily needs of the house for premises and water heating, as well as climatic conditions of the region



Pick a service company or specialist who will install the heat pump, with proven experience in creating such systems. Most accredited manufacturers train local professionals to provide high quality and durability of installed systems.



Make sure that the monitoring system provides such performance figures as daily, weekly and monthly consumption of electricity and thermal energy, and CoP of the installed system.



Make sure that the calculated overall efficiency values for the heat pump system (not only the heat pump itself) over a year of operation are in line with measured data (see tables above).



Install the monitoring system and configure it to obtain the required amount of data on electricity consumption of the heat pump and heat production for the house



Check the performance figures weekly; react promptly if they are not in line with the initial calculations and contact equipment installer and the company that designed the system. To this end, it is advisable to sign a maintenance contract that provides for a guarantee of system operation in the first years after commissioning.



CO-FINANCING PROGRAMS FOR SUCH INSTALLATIONS

Given the innovative nature of technologies and the still small market, the cost of installing a heat pump may be higher compared to the use of, for example, natural gas boilers. However, various support programs are being implemented to help households cope with the financial burden.

Effective support to implementation of energy efficiency projects and solutions can be provided by a state/local program, fund, programs of international organizations, banking institutions, etc.

For example, the Energy Efficiency Fund has been established in Ukraine. The Fund (https://eefund.org.ua) provides grants and introduces comprehensive technical solutions for energy efficiency of buildings, taking into account the best European practices. As a result, the co-owners of such buildings will be able not only to save money on utilities but also increase the level of comfort and quality of life.

One can also ask local support programs when planning energy efficiency measures or using renewable sources. Does such a program work in your city, district, region? Find out the details here:



IN REGIONAL STATE ADMINISTRATIONS



ON THE MAP OF LOCAL PROGRAMS





In addition, some banks in Ukraine also offer programs for financing energy-efficient equipment and RES technologies.

+ SUCCESS STORIES





«I am happy to shi a heat pump with Having analysed t thanks to the pu temperature in th wells provide com - 14ζ).

In addition, the comfortable temp

Also, having a heaw water, and its ten

Talking about sav spend about 720 when it is warm, t

Therefore, a heat underfloor heatin throughout the ye





UL SOURCES OF INFORMATION

erested in the use of clean energy sources and energy efficient technologies, you can also contact g agencies and organizations:



State Agency on Energy Efficiency and Energy Saving of Ukraine

State Agency on Energy Efficiency and Energy Saving of Ukraine

+38 (044) 590-54-09 +38 (044) 590-59-60

saee@saee.gov.ua vde@saee.gov.ua

https://www.facebook.com/saeeUA

https://twitter.com/SAEE_Ukraine

https://t.me/SAEE_UA





an Interactive Investment Map of Renewable Energy and Energy Efficiency Projects in Ukraine

https://uamap.org.ua, uamap@saee.gov.ua

e information on "clean" energy use) relevant regional state Itions:

e.gov.ua/uk/content/ ontacts

on «Global 100% RE Ukraine»

e.org.ua <u>https://100re.org.ua</u> ww.facebook.com/100REUA Фонд енергоефективності

+38 044 222-95-90 info@eefund.org.ua https://eefund.org.ua

 The National Commission for State Regulation of Energy and Public Utilities

box@nerc.gov.ua https://www.nerc.gov.ua https://www.facebook.com/nerc.gov.ua

Ukrainian National Heat Pump Association

+38 (044)-227-59-50 info@unhpa.com.ua http://www.unhpa.com.ua

- European Heat Pump Association <u>https://www.ehpa.org</u>
- Institute of Renewable Energy of the National Academy the Sciences of Ukraine
 +38 (044) 206-28-09 info@ive.org.ua
 http://www.ive.org.ua,renewable@ukr.net

merous portals on the Internet where you can also find certain needed information, including:

p energy efficiency calculator: energy.com.ua/economy/

upital, McDonald's has installed a heat pump and ficient windows»:

vtown.com.ua/news/Stolychnyy-MakDonalz-vstanovyvlsos-ta-enerhoefektyvni-vikna-/

ump has been providing heating and hot water at OKKO tions near Lviv for 5 years in a row»:

mentum.com.ua/blog/teploviy-nasos-heliotherm-okko/

ta" are provided wtih heat»:

vkva-rada.gov.ua/no_cache/informacija-dlja-gromadjan/novini-mista/novina/article/barvinchata-u-tepli.html

dish boiler house operates in the village school of Velykoandrusivska amalgamated y in Kirovohrad oblast»:

.org.ua/uspihy/shvedska-kotelna-pracyuye-u-silskiy-shkoli-velykoandrusivskoyi-otg-na-kirovogradshchyni-video

Iska saves money»: w.youtube.com/watch?v=3bH1M0WS770 Be energy efficient and energy independent!

Use CLEAN



THIS PROJECT IS FUNDED BY THE EUROPEAN UNION



State Agency on Energy Efficiency and Energy Saving of Ukraine







AGENCY AUSTRIA **umwelt**bundesamt[®]